SVANGE 3636R LED Medicine Cabinet - Specification Sheet

Features

- Dimmable LED task lighting
- Integrated touch sensor control with memory
- Energy efficient LED lighting 5000K
- 3100Lumens
- CRI 90+
- Integrated Defogger

Construction

- Quality polished edge mirror
- Single phase wire installation
- 5 MM Silver Backed Copper Free
- Installation Either Surface Mount
- (Side Mirror Trim Panels included) or Recessed
- Includes installation hardware

Codes/Standards Applicable

- Conforms to UL Std. 962
- Cert. to CSA Std. C22.2 No.250.0-08
- ETL Intertek 5004931

Electrical System

- 120Vac, 60Hz, 53W
- Electric Current: 0.44A
- Wattage: 53W

Model

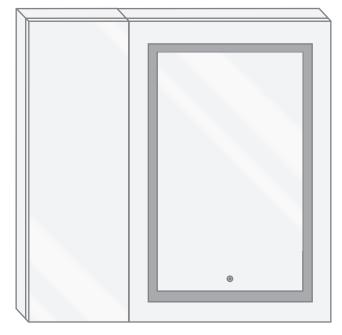
- SVANGE 3636R Right Swinging Door
- Included models in this configuration: Cabinet 1=1236L Cabinet 2=2436R

Electrical System

- Perfomance Requirments: Contains the required
- Supervisory Circiut with the Auto-Monitoring Function as noted by UL 1310
- Input Voltage: Min 112Vac, Nom 125Vac, Max 137Vac
- Frequency:60Hz
- Front Receptacle Current: 102-132Vac Nominal 15A
- USB Output Current:5VDC Nominal 4A

SKU

- Name: SVANGE 3636R
- Height: 36"
- Width: 36"
- Weight: 81lbs
- Shipping weight: 86lbs

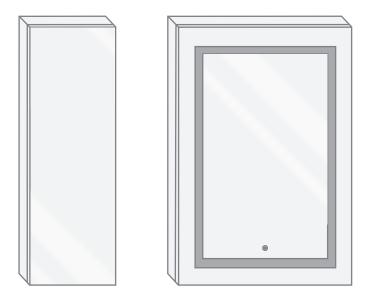


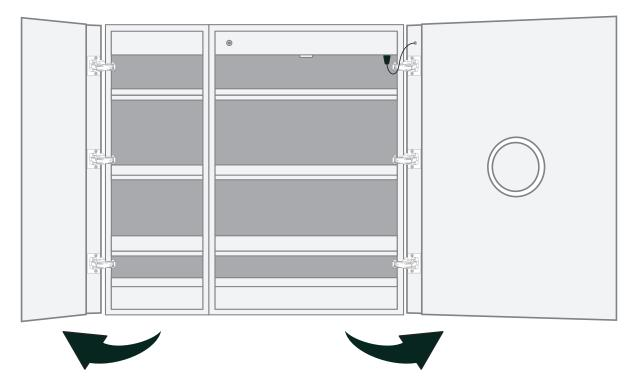




CABINET CONFIGURATION

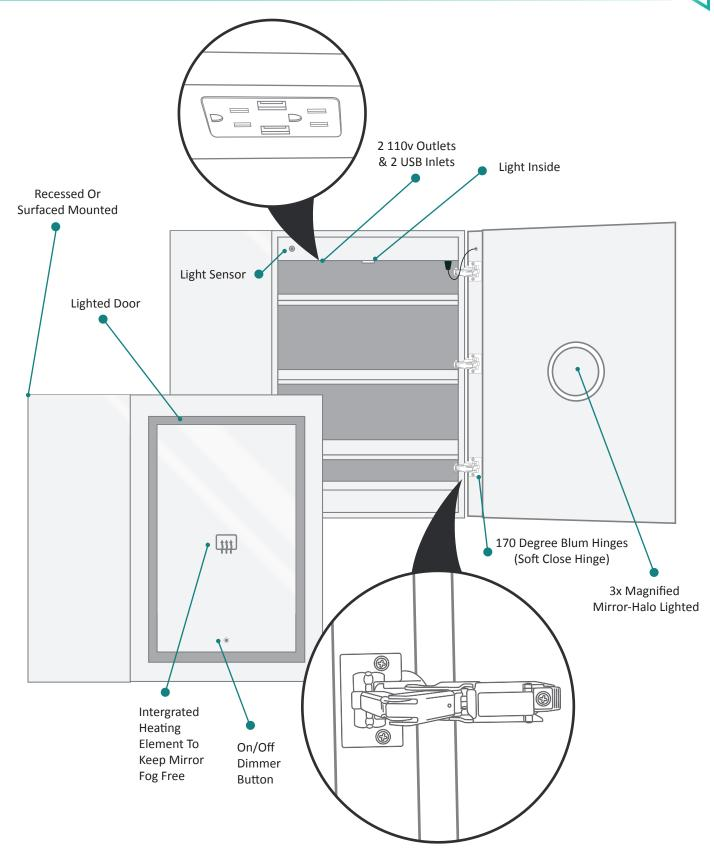
 Included models in this configuration: Cabinet 1 = 1236L Cabinet 2=2436R







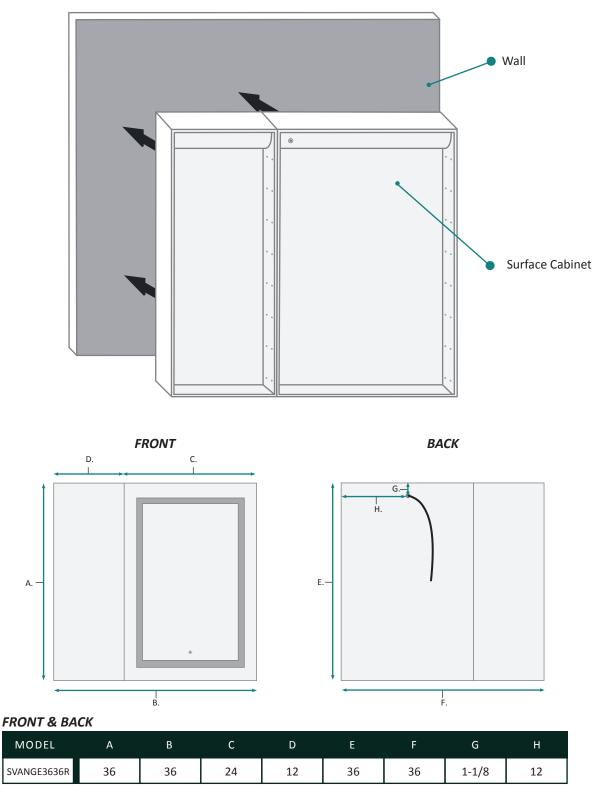
SVANGE 3636R LED Medicine Cabinet - Specification Sheet





Kruge

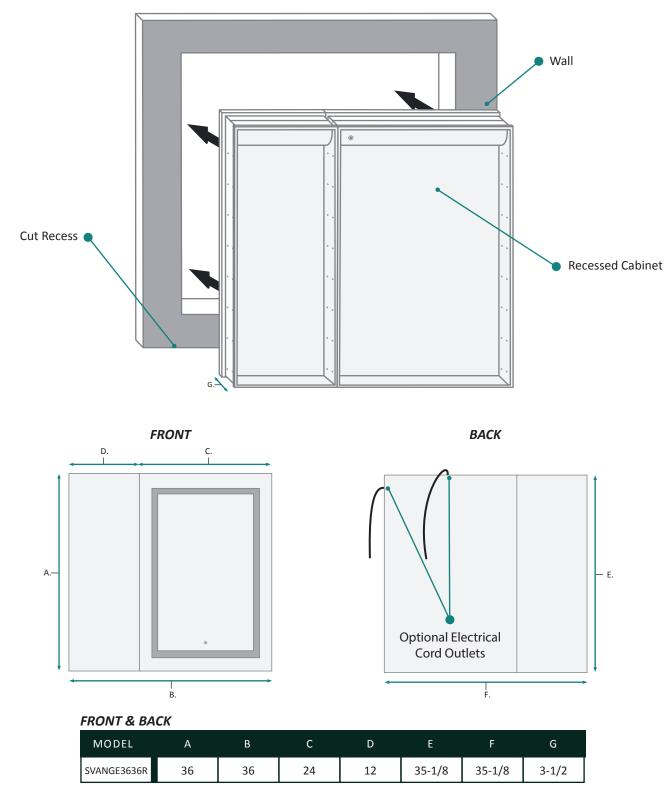
SURFACE MOUNT





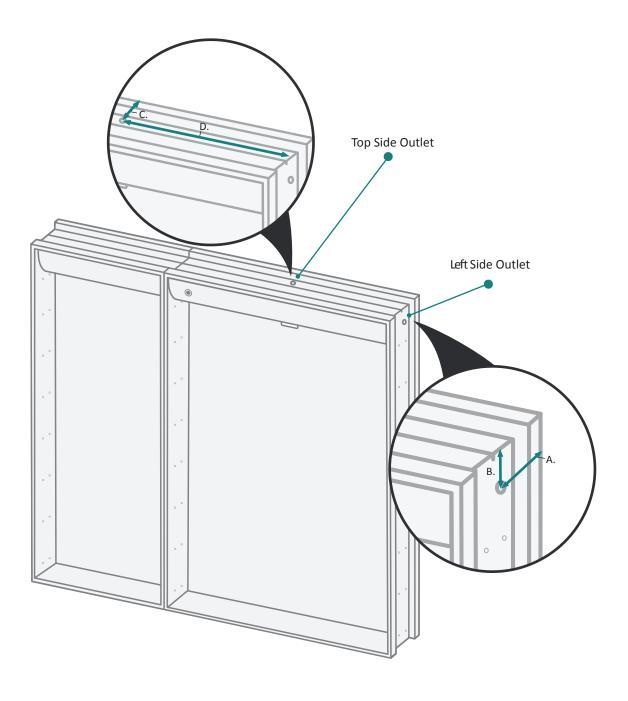
Kruge

RECESSED MOUNT





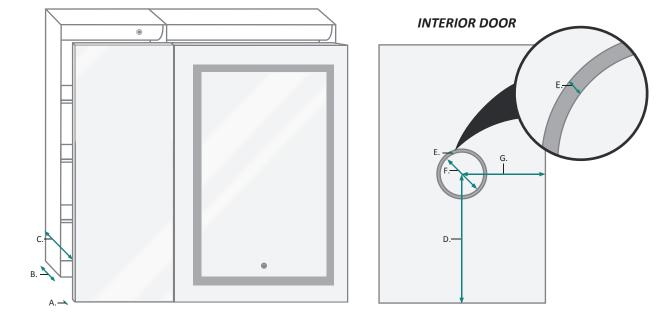
RECESS INSTALLATION OPTIONAL ELECTRICAL CORD LOCATIONS



ELECTRICAL CORD LOCATIONS

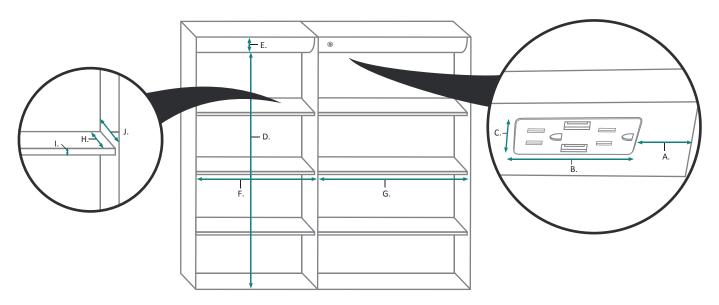
MODEL	А	В	С	D
SVANGE3636R	1-1/8	1-1/8	1-1/8	12





DOOR & CABINET

MODEL	А	В	С	D	E	F	G
SVANGE3636R	7/8	3-1/2	5	18	3/8	5-1/4	13



INTERIOR CABINET

MODEL	А	В	С	D	E	F	G	н	I	J
SVANGE3636R	3-3/4	5-5/8	1-1/4	32	2-1/4	22-1/4	10-1/4	2-3/8	3/8	3/8